2023-2024

CROWLEY INDEPENDENT SCHOOL DISTRICT

Crowley College Prep Elementary Quality Report

Comprehensive Accountability System

Metrics that Matter to our Community



2023-2024 **ACADEMICS**

3RD GRADE MATH

Approaches Meets Masters

> N/A N/A N/A

5TH GRADE READING (Board Goal) Masters **Approaches** Meets

> N/A N/A N/A

TEA Rating:TBD Baseline Year 2023

Positive Student **BEHAVIOR**



(Board Goal) % of students with no OSS




In-school suspension Out-of-school suspension

Student ENROLLMENT



TEACHER Information 2



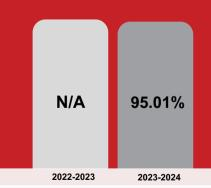
STUDENT SUPPORTS (4)

SOCIAL EMOTIONAL LEARNING SUPPORTS

Counselors	✓
SEL Specialists	
Interventionists	√
AFTER SCHOOL PROGRAMS	
21st Century (ACE)	
Sports and Tutoring	✓

2 TEACHERS ON CAMPUS Attendance PERCENTAG

Teacher Tenure



Parent and Student **ENGAGEMENT OPPORTUNITIES**

- **Field Trip Chaperone** Dads on the Move School Design Team
- Student/Parent Conference . Parent University
 - Arts and Crafts
- **Photography Dream Builders Mentorship**

Gardening

Cheer **Sports**

Campus COMMUNICATION













CROWLEY INDEPENDENT SCHOOL DISTRICT CIST Crowley College Prep Elementary Quality Report Comprehensive Accountability System



Crowley ISD School Board

Our aspiration in Crowley ISD is to ensure that all students have access to a GREAT SCHOOL and are provided excellent educational experiences so that they achieve their full potential. When our students graduate from Crowley ISD, they will leave with more than a diploma. They will leave with choices and opportunities. We designed this School Quality Report (SQR) to highlight metrics that matter and to share with our community the areas of progress, the areas of opportunity, and the comprehensive quality of each school in Crowley ISD. This SQR is our effort to increase transparency by synthesizing the quantitative metrics with qualitative parent voices to provide a complete assessment of school quality.

Enrolling my daughter in Crowley College Prep has been a pivotal decision for her educational growth. The school boasts exceptional teachers and a principal who truly cares about students' success.

Anamaria, CCPE Parent

As a teacher at Crowley College Prep Elementary, I love that we foster an environment of excellence and inclusiveness that prepares scholars with lifelong hands-on experiences that will guide them in the right direction for the brightest future.

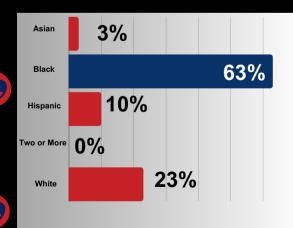
Keanna, CCPE Teacher

I love going to school at Crowley College Prep because I get to make new friends, learn new things everyday, learn about colleges, and go on field trips to fun places.

Addison, CCPE Student

Visit http://crowleyisdtx.org for more details regarding our rubric.

CAMPUS DEMOGRAPHICS



Economically

63%

99

NEEDS ATTENTION

2 AVERAGE

3 GOOD

4 EXCEPTIONAL

GREAT



GRADED ON 2023-2024 DATA

CROWLEY INDEPENDENT SCHOOL DISTRICT

Crowley ISD Quality Report

Comprehensive Accountability System Rubric

Metrics that Matter to our Community

RUBRIC SCALE NEEDS ATTENTION

- **AVERAGE**
- GOOD
- **EXCEPTIONAL**
- **GREAT**

DISTRICT-ASSIGNED SCHOOL QUALITY RATING

- **2** D

POSITIVE STUDENT BEHAVIOR

ELEMENTARY

- 1 85 or less
- **2** 86-89
- **8** 90-91
- **4** 92-94
- **6** 95 or greater

SECONDARY

- 69%
- **2** 70-73%
- **74-84%**
- **4** 85-91%
- 92% or greater

FINANCE FUND BALANCE

- Less than 9%
- **2** 10-14%
- **3** 14-17%
- **4** 18-19%
- **5** 20%

TEACHER INFORMATION

Total # of 5 plus year teachers divided by the total # of teachers to get the percentage

- 10-19%
- **20-38%**
- 39-48%
- 49-59%
- 60% or greater

STUDENT SUPPORTS

ELEMENTARY

- **1** 1 out of 6
- 2 out of 6
- 3 out of 6
- 4 out of 6
- **5** out of 6

SECONDARY

- 2 or less
- 3 out of 6
- **5** 4 out of 5

PARENT AND STUDENT ENGAGEMENT OPPORTUNITIES

Parent Involvement

- 0
- 5 2 or more
- **2** 1

Student Clubs

- 0
- 🕟 5 or more
- **3** 3-4

GRADUATION RATE

- **1** 89% or less
- 89-90%
- 90-92%
- **4** 93-94%
- **5** 95% or greater

College, Career and Military Readiness (CCMR)

- 60-70%
- 71-80%
- **81-90%**
- 91-94%
- 95% or greater

ATTENDANCE PERCENTAGE

ELEMENTARY

- 85% or less
- 2 86-89%
- **90-92%**
- **93-94%**
- **\$ 95%** or greater

SECONDARY

- 69%
- 70-73%
- 74-84%
- 85-91%
- 5 92% or greater

REFER TO SECONDARY RATINGS FOR DISTRICT

Visit http://crowleyisdtx.org for more details